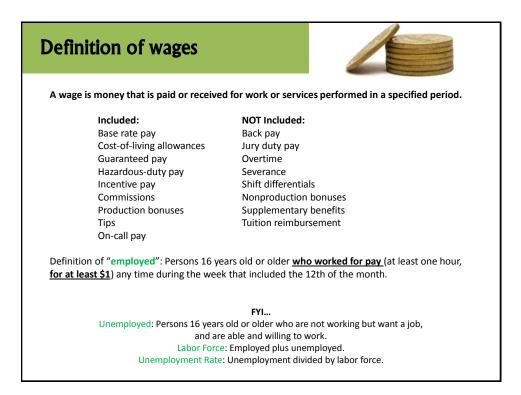
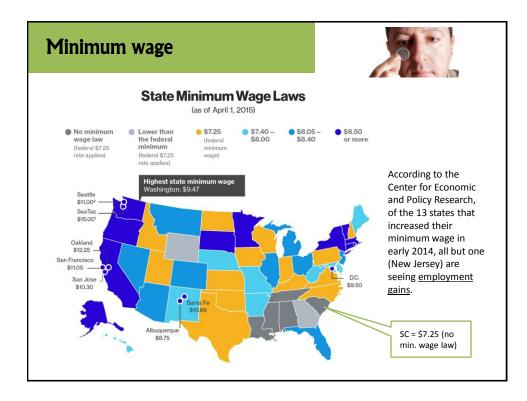


 Wages Current Employment Jobs by Demand Workforce Supply 	28
 Supply vs. Demand Reality Check and Financial Literacy Certificates and Soft Skills Cost of College Professional Athlete? Military The Future Tools and Resources 	ARNING





he	r definitio	ns o	fw	age	S						E
ild in Forn	bita Income (PCI) a geographic area. nula: Total income (C (2013) = \$28,155				•						
	y standards are not deral poverty stanc		c to SC	C (alth	ough s	ome s	tates	have c	reated	d them).
	deral poverty stand		c to SC						reated	d them).
	•		c to SC			under 1			created	d them).
	deral poverty stanc		c to SC		children			old		d them Eight +).
	deral poverty stanc 2014 # of people in family (under 65 yrs. old)	None		# of	children	under 1	8 years	old).
	deral poverty stanc 2014 # of people in family	None		# of	children	under 1	8 years	old).
	2014 # of people in family (under 65 yrs. old) One Two	None 12,316 15,853	One	# of Two	children	under 1	8 years	old).
	2014 # of people in family (under 65 yrs. old) One Two Three	None 12,316 15,853 18,518	One 19,055	# of Two 19,073	children Three	under 1	8 years	old).
	2014 # of people in family (under 65 yrs. old) One Two Three Four	None 12,316 15,853 18,518 24,418	One 19,055 24,817	# of Two 19,073 24,008	children Three 24,091	under 11 Four	8 years	old).
	2014 # of people in family (under 65 yrs. old) One Two Twe Four Five	None 12,316 15,853 18,518 24,418 29,447	One 19,055 24,817 29,875	# of Two 19,073 24,008 28,960	children Three 24,091 28,252	under 11 Four 27,820	8 years 6 Five	old).
	deral poverty stanc 2014 # of people in family (under 65 yrs. old) One Two Two Three Four Five Six	None 12,316 15,853 18,518 24,418 29,447 33,869	One 19,055 24,817 29,875 34,004	# of Two 19,073 24,008 28,960 33,303	children Three 24,091 28,252 32,631	under 13 Four 27,820 31,633	8 years 6 Five 31,041	old Six).
	2014 # of people in family (under 65 yrs. old) One Two Twe Four Five	None 12,316 15,853 18,518 29,447 33,869 33,869 33,8971	One 19,055 24,817 29,875	# of Two 19,073 24,008 28,960 33,303 38,375	children Three 24,091 28,252 32,631	under 11 Four 27,820	<u>8 years </u> Five <u>31,041</u> <u>35,431</u>	old	Seven).

M	ore	defin	ition	s of w	ages				1	B	
Na	tional Ce	enter for C	, hildren in						,	,	
	e sole p	rovider a	ind are w	rate that an orking full- it.edu/states/	time (2,080	hours per , Massachus	year). Tetts Institute			they are	
				LIVING	wage ioi sou	itii Caronna, i	2014				
1 Adult	1 Adult 1 Child	1 Adult 2 Children	1 Adult 3 Children	2 Adults (One Working)	2 Adults (One Working) 1 Child	2 Adults (One Working) 2 Children	2 Adults (One Working) 3 Children	2 Adults	2 Adults 1 Child	2 Adults 2 Children	2 Adults 3 Children
\$10.49	\$20.22	\$23.30	\$28.56	\$16.70	\$20.09	\$22.67	\$24.80	\$8.35	\$11.19	\$13.00	\$14.57
				Annu	al Wages	for One A	dult				
			Р	er Capita I)			
				Low Inco	ome = \$24	,632 (\$11	.84/hr.) 🔊				
					age = \$21	, ,,	· · · /				
					n wage: \$1						
			-		-						
			Fe	deral Pove	erty Level =	= \$12, 316) (\$5.92/hi	.)			



What else effects salary?		
Difference in Hourly Wages Based on Job Experience in SC, 2014	ı	
Largest Increase	2000/	
Judges, Magistrate Judges, and Magistrates	389%	
Physical Scientists, All Other		
Optometrists	289%	The Effect of a Recessed
Motorboat Operators Education Administrators, Preschool and Childcare Center/Program	282%	Economy
Personal Financial Advisors	251%	
Milling and Planing Machine Setters, Operators, and Tenders, Metal and Plastic	250%	
Orthotists and Prosthetists	239%	 Almost 7 million jobs lost during the
General and Operations Managers	239%	recession were high- or mid-wage
Tax Examiners and Collectors, and Revenue Agents	238%	iobs
Smallest Increase		,
Counter Attendants, Cafeteria, Food Concession, and Coffee Shop	21%	 Less than 5 million of these jobs
Combined Food Preparation and Serving Workers, Including Fast Food	20%	were created/recreated from Feb.
Graders and Sorters, Agricultural Products	20%	
Ushers, Lobby Attendants, and Ticket Takers	19%	2010 to Feb. 2014
Cooks, Fast Food	19%	 In their place, nearly 4 million low-
Shampooers	17%	
Floor Layers, Except Carpet, Wood, and Hard Tiles	17%	wage jobs were created
Transportation Security Screeners	16%	
Pump Operators, Except Wellhead Pumpers	16%	
Cooks, Private Household	16%	

Current Employment in SC

Top 20 Occupations in SC with Average Hourly Wage, 201	4		
General and Operations Managers	45.65		
Sales Reps., Wholesale/Mfg., Exc. Technical/Scientific Products	29.00		
Registered Nurses	28.69		
Elementary School Teachers, Except Special Education	23.26	Education for the Top 20 Jobs	;
First-Line Supervisors of Office and Administrative Support Workers	22.99	Less than HS/GED	-
Heavy and Tractor-Trailer Truck Drivers	19.41	HS/GED	-
First-Line Supervisors of Retail Sales Workers	18.88	HS+experience	
Maintenance and Repair Workers, General	17.51	Bachelor's Degree	
Bookkeeping, Accounting, and Auditing Clerks	16.12	Postsecondary technical training	
Team Assemblers	14.88	Associate's Degree	
Secretaries and Admin. Assts., Exc. Legal/Medical/Executive	14.85		
Customer Service Representatives	14.54		
Office Clerks, General	13.03		
Laborers and Freight, Stock, and Material Movers, Hand	12.28		
Retail Salespersons	11.52		
Stock Clerks and Order Fillers	10.95		
Janitors and Cleaners, Except Maids and Housekeeping Cleaners	10.20		
Waiters and Waitresses	9.09	These 4 jobs pay le	ss
Cashiers	8.92	than a living wage.	
Combined Food Preparation and Serving Workers, Including Fast Food	8.50		

00-ZU



bs by der	mand <i>(long-term)</i>	
Осси	pational Projections: The Crystal Ball (even if it's cl	oudv!!)
	ng a Federal software program with input from analysts and local	• •
	EW produces projections of occupation levels for 10-year time per	,
	in produces projections of occupation levels for 10 year time per	1003.
	Top 20 Projected Occupations in SC, 2012-22	
	Registered Nurses	
	Retail Salespersons	
	Combined Food Preparation and Serving Workers, Including Fast Food	
	Laborers and Freight, Stock, and Material Movers, Hand	
	Customer Service Representatives	
	Home Health Aides	
	Team Assemblers	
	Personal Care Aides	
	Heavy and Tractor-Trailer Truck Drivers	
	Nursing Assistants	
	Secretaries and Administrative Assistants, Except Legal, Medical, and Executive	
	Janitors and Cleaners, Except Maids and Housekeeping Cleaners	
	Construction Laborers	
	General and Operations Managers	
	Bookkeeping, Accounting, and Auditing Clerks	
	Office Clerks, General	
	First-Line Supervisors of Office and Administrative Support Workers	
	Carpenters	
	Elementary School Teachers, Except Special Education	
	Maids and Housekeeping Cleaners	



Supply (short-term)



"When I grow up, I wanna be...": Career Clusters of 12th Graders

We can also look at what is coming out of our public high schools to see what training the potential, <u>immediate</u> supply of workers could have.

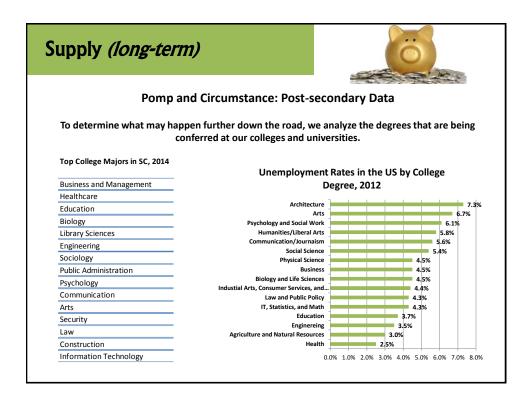
Cluster	# of 12th	% of 12th
Health Science	graders 9,397	graders 22.5%
	,	16.1%
Arts, Audio-Video Technology, and Communications	6,740	
Science, Technology, Engineering, and Mathematics	5,073	12.1%
Business Management and Administration	2,956	7.1%
Education and Training	2,837	6.8%
Law, Public Safety, Corrections, and Security	2,660	6.4%
Government and Public Administration	2,061	4.9%
Human Services	2,061	4.9%
Architecture & Construction	1,298	3.1%
Transportation, Distribution, and Logistics	1,286	3.1%
Information Technology	1,255	3.0%
Agriculture, Food, and Natural Resources	1,171	2.8%
Hospitality and Tourism	1,139	2.7%
Manufacturing	903	2.2%
Marketing	540	1.3%
Finance	403	1.0%
TOTAL	41,780	100.0%

#1 Pathways f	for	the	top 3
clusters:			

- Health Science
- Performing Arts
- Engineering

Declared clusters for students declaring a specific cluster on their primary e-IGP for 2013-14 year, Does NOT include Greenville School District; Source: SC Department of Education

Note: Students may declare more than one cluster or pathway on an e-IGP; only the first cluster or pathway is used for reporting.



Supply vs. Demand—Short-term



Short-term Supply vs. Dema	and in SC		
	Cluster	Job Ad	Difference
Agriculture, Food, and Natural Resources	2.8%	2.1%	-0.7%
Architecture & Construction	3.1%	4.8%	1.79
Arts, Audio-Video Technology, and Communications	16.1%	1.7%	-14.49
Business Management and Administration	7.1%	11.8%	4.79
Education and Training	6.8%	3.7%	-3.19
Finance	1.0%	2.0%	1.19
Government and Public Administration	4.9%	0.0%	-4.9%
Health Science	22.5%	16.8%	-5.7%
Hospitality and Tourism	2.7%	9.7%	6.9%
Human Services	4.9%	3.3%	-1.69
Information Technology	3.0%	5.9%	2.9%
Law, Public Safety, Corrections, and Security	6.4%	1.5%	-4.9%
Manufacturing	2.2%	7.4%	5.29
Marketing	1.3%	13.2%	11.9%
Science, Technology, Engineering, and Mathematics	12.1%	3.8%	-8.3%
Transportation, Distribution, and Logistics	3.1%	12.4%	9.3%

Green means go! (need <u>more</u> students in these clusters)

Yellow means

slow down! (need <u>fewer</u> students in these clusters)

Orange means

maybe! (STEM jobs are needed in all clusters!)

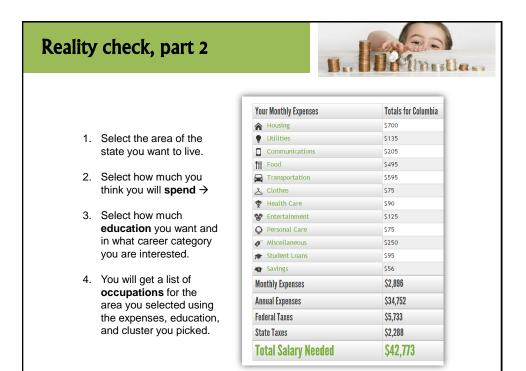
1

upply vs. De	emand—Long-term					
Green means go!	Long-term Supply vs. D	emand in SC				
(need <u>more</u>		Degrees 202	2 Projections D	ifference		
degrees in these	Agriculture, Food and Natural Resources	2.4%	0.5%	-2.09		
clusters)	Architecture and Construction	0.5%	8.1%	7.6%		
	Arts, Audio/Video Technology and Communications	0.6%	0.9%	0.3%		
Yellow means	Business, Management and Administration	13.3%	14.8%	1.5%		
slow down!	Education and Training	0.7%	6.1%	5.49		
	Finance	0.2%	2.4%	2.3%		
(need <u>fewer</u>	Government and Public Administration	1.6%	0.1%	-1.5%		
degrees in these	Health Science	22.3%	18.9%	-3.4%		
clusters)	Hospitality and Tourism	0.8%	11.3%	10.5%		
	Human Service	12.8%	6.1%	-6.8%		
Orange means	Information Technology	0.8%	2.9%	2.19		
maybe!	Law, Public Safety, Corrections and Security	3.7%	2.3%	-1.4%		
, (STEM jobs are	Manufacturing	2.8%	6.7%	3.9%		
needed in all	Marketing	0.9%	8.2%	7.3%		
needed in an	STEM	34.6%	1.9%	-32.7%		
areas!)	Transportation, Distribution, and Logistics	1.9%	8.6%	6.8%		

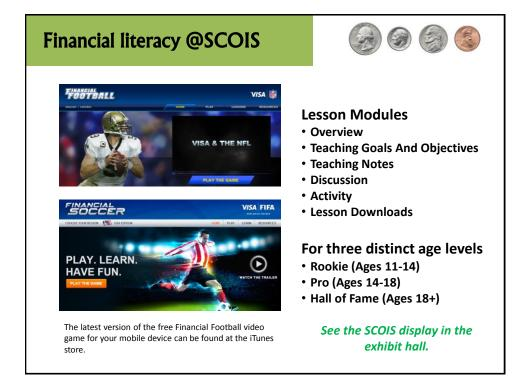
/S						
ys Result:	s for 11th Gra	aders from	Other Sta	ates for 20	14	
% Graduates Tested	Avg. Composite	Avg. English	Avg. Math	Avg. Reading	Avg. Science	
57.0	21.0	20.3	20.9	21.3	20.8	
100.0	20.6	20.1	20.4	20.9	20.6	Results to all levels
100.0	20.7	20.3	20.7	20.8	20.5	(student, school and
100.0	19.9	19.4	19.4	20.3	20.0	district) no later than
100.0	19.2	18.9	18.9	19.5	19.1	August 17, 2015.
100.0	20.1	19.3	19.9	20.2	20.4	August 17, 2015.
100.0	19.0	18.8	18.3	19.4	18.9	
100.0	20.5	19.3	20.5	21.1	20.4	
100.0	18.9	17.5	19.6	19.0	18.9	
100.0	20.6	19.6	20.7	20.8	20.6	
100.0	19.8	19.6	19.2	20.1	19.6	
100.0	20.8	20.0	20.3	21.3	20.9	
100.0	20.1	19.3	19.9	20.6	20.2	
y	% raduates Tested 57.0 100.0 100.0 100.0 100.0 100.0 100.0 100.0 100.0 100.0 100.0 100.0 100.0 100.0 100.0 100.0 100.0 100.0 100.0	% Avg. Composite 57.0 21.0 100.0 20.6 100.0 20.7 100.0 19.9 100.0 20.1 100.0 19.2 100.0 20.5 100.0 19.2 100.0 19.0 100.0 20.5 100.0 20.5 100.0 20.6 100.0 18.9 100.0 19.8 100.0 20.6	% Avg. Composite Avg. English 57.0 21.0 20.1 100.0 20.6 20.1 100.0 20.7 20.3 100.0 20.7 20.3 100.0 19.9 19.4 100.0 19.2 18.9 100.0 20.5 19.3 100.0 19.2 18.9 100.0 19.3 19.3 100.0 19.5 19.3 100.0 20.5 19.3 100.0 20.6 19.6 100.0 20.5 19.3 100.0 20.5 19.3 100.0 20.6 19.6 100.0 20.6 19.6 100.0 20.6 19.6 100.0 20.8 20.0	% Avg. Avg. Faglish Avg. Tested 21.0 20.3 20.9 100.0 20.6 20.1 20.4 100.0 20.7 20.3 20.7 100.0 20.7 20.3 20.7 100.0 20.7 20.3 20.7 100.0 19.9 19.4 19.4 100.0 19.2 18.9 18.9 100.0 20.5 19.3 20.5 100.0 20.5 19.3 20.5 100.0 20.5 19.6 20.5 100.0 20.6 19.6 20.7 100.0 19.9 19.4 19.6 100.0 20.5 19.3 20.5 100.0 20.5 19.6 20.7 100.0 20.6 19.6 20.7 100.0 20.6 19.6 19.2 100.0 20.8 20.0 20.3	% Avg. Av	% Avg. Av







Arts,	Audio/Visual Technology, and Communications	Education Level	Wages
	Communications Equipment Mechanics	2 to 3 years	\$53,060
	Fashion Designers	2 to 3 years	\$63,760
	Professional Makeup Artists 🥂	2 to 3 years	\$47,210
Busir	ess Management and Administration	Education Level	Wages
	Office Managers	2 to 3 years	\$44,600
	Sustainability Specialists	2 to 3 years	\$53,770
Healt	h Science	Education Level	Wages
	Cardiovascular Technologists and Technicians 🥼	2 to 3 years	\$53,210
	Dental Hygienists	2 to 3 years	\$53,070
	Medical Sonographers	2 to 3 years	\$55,920
	<u>MRI Technologists</u>	2 to 3 years	\$62,420
	Nuclear Medicine Technologists	2 to 3 years	\$58,540

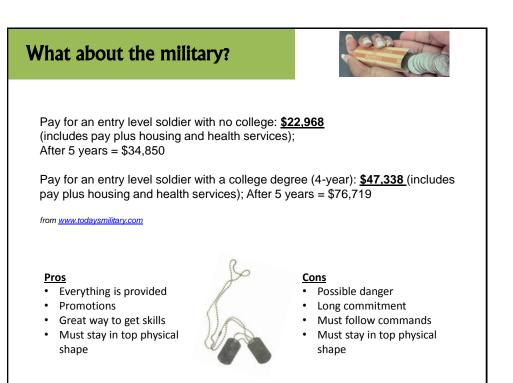


ertification Employers Want	
	5 of the top 10
Top 10 Certifications in SC, May 2015	requested
Driver's License	certificates are
Certified Registered Nurse	healthcare-
Commercial Driver's License	related
Basic Life Support	
Certification in Cardiopulmonary Resuscitation	
HAZMAT	
Occupational Safety & Health Administration Certification	HEARTSAVER CPR
Food safety programs	Heartsaver® CPR AED
Licensed Practical Nurse	OT TT ALL ASS
Advanced Cardiac Life Support	
	This card certifies that the above individual has successfully completed the and skills evaluations in accordance with the curriculum of the AHA Heartsa Program. Optional completed modules are those NOT marked out. Child CPR AED Infant CPR Written test

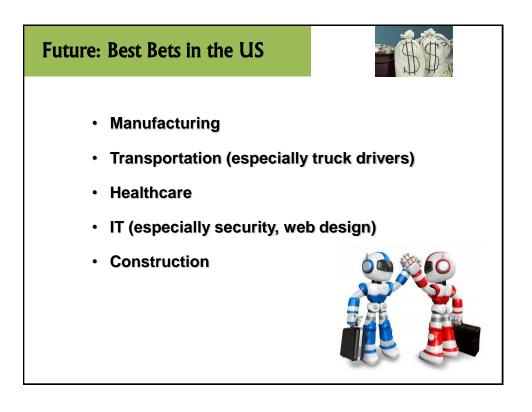


CHOLARSHIP/FINANCIAL	AID SORT	· AWARIOSHST & Tutorials (★ Save Sort) ☆ Save Sort as New)	🕽 Start Over	Prin
Build Your List	0 check	ed awards: ★ Save Checked 🖸 Remove Checked		
✓ Personal Characteristics		Award Name 🔻 🔺	Type ▼▲	Deadline T
✓ Academics		American Bullion. Inc.: Financial Education Scholarship	Scholarship	January
✓ Postsecondary Plans		American Fire Sprinkler Association: High School Scholarship Contest	Scholarship	August
✓ Programs of Study		American Fire Sprinkler Association: Second Chance Scholarship Contest	Scholarship	April
✓ Financial Need		American Military Retirees Association: Sergeant Major Drum Scholarship	Scholarship	March
✔ More About You		0		
Refine Your List		Appalachian Center and Appalachian Studies Association: Ross Student Paper Award	Other	Decembe
		Ayn Rand Institute: The Fountainhead Essay Contest	Other	April
Award Requirements		Ayn Rand Institute: We the Living Essay Contest	Scholarship	Мау
Deadline		Baptist Joint Committee for Religious Liberty: Essay Contest	Scholarship	March
Search Criteria		Berkshire Hathaway HomeServices of Georgia: American Dream Scholarship 🚯	Scholarship	May
90 awards (2,717 off list)		Bradley Corbett Law: Law Office of Bradley R. Corbett Scholarship	Scholarship	July
so awards (2,717 off disc)		Central Carolina Community Foundation: Bobby J. Jacobs, Jr. Turn Your	Scholarship	March

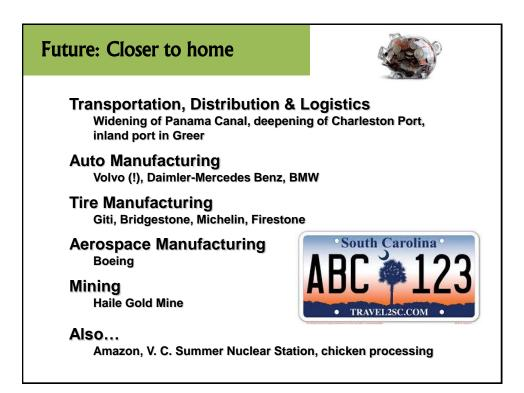
Professional at			
Your chances of pl	aying:		
Sport	College	Professional	How long do you think
Football	6.5	1.6	the average career of a
Baseball	6.9	8.6	professional athlete is?
Basketball-Men	3.4	1.2	
Basketball-Women	3.8	0.9	According to the NFL Players Association: 3.3
Soccer-Men	5.7	1.4	years.
-	our "Plan s related to s		• Basketball (NBA) = 4.8 years
Agents and Managers of Athletes	Internet	radio host	• Baseball (MLB) = 6.0
thletic Trainer		Therapists	years
areer Counselor (job coach)		Idress System Announcers Iations Specialists	=
ollege coach		d Television Announcers	1
ligh school athletic director/coach/tea	cher		7.5





High Growth , High Demand, High Salary in SC, 2014	ļ	
	Avg. Hourly	
Occupation	Wage	
Accountants and Auditors	28.48	When all the planets align,
Civil Engineers	38.18	these are the perfect jobs. The
Computer Systems Analysts	34.00	have high growth, are in high
Computer User Support Specialists	21.42	demand, and pay a higher tha
Electricians	20.11	average wage.
Elementary School Teachers, Except Special Education	23.26	average wage.
First-Line Supervisors of Office and Administrative Support Workers	22.99	> Growth of at least 12% in
General and Operations Managers	45.65	the 10-year period
Heavy and Tractor-Trailer Truck Drivers	19.41	
Industrial Machinery Mechanics	23.73	An increase of at least 1,0
Management Analysts	34.22	jobs
Market Research Analysts and Marketing Specialists	27.08	An average salary of at least
Medical and Health Services Managers	42.89	\$19.05/hour or
Middle School Teachers, Except Special and Career/Technical Education	23.71	\$39,624/year.
Plumbers, Pipefitters, and Steamfitters	19.25	
Registered Nurses	28.69	
Supervisors of Construction and Extraction Workers	26.77	



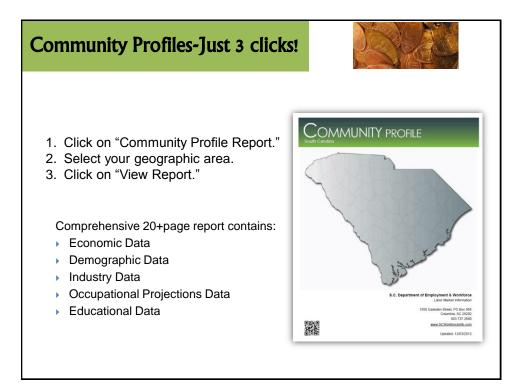


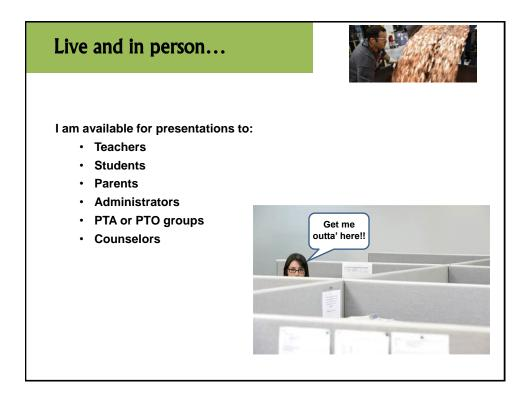












So today we learned...



- The differences between PCI, minimum, wage, and living wage
- Current employment and possible gaps between supply and demand
- How to use Reality Check and Financial Literacy tools on SCOIS
- * What certificates and soft skills employers want
- How to find scholarships to help with the cost of college
- * Chances of becoming a professional athlete
- * Military options and pay
- * The Future: In the US and SC
- * Tools and resources to use to help students



Top 50 Projected Occupations in South Carolina, 2012-2022

OccupationEmployemProjectedEmployment CapIn SC (S)Eduction/Experience/OJT*Career ClusterRegistered Nurses43.68751.9368.24982.69Associate'sHealth ScienceRetail Salespersons68.6875.486.68611.6945/6ED+short OJTHospitality AcoursmCombined Food Prep, & Serving Workers, Inc. Fast Dod43.435.8355.2084.5/6ED+short OJTHospitality AcoursmCustomer Service Representatives38.7441.4555.44114.31HS/GED+short OJTBusiness Management & AdministrationHome Health Aides10.73115.7224.9919.404.5/6ED+short OJTHealth SciencePersonal Care Aides11.4816.7284.4054.6084.507Hourdactor JPersonal Care Aides11.4916.2984.4084.50815.60Hourdactor JHourdactor JNursing Assistants12.982.7274.31516.08Postecondary degree+short OJTHourdactor JNursing Assistants, exc. Legal/Medical/Executor3.0163.6084.40814.88Househort DJBusiness Management & AdministrationJanitors & Cleaners, exc. Maids & House Reprised3.9133.6084.40814.88Househort DJHousehort DJHousehort DJBockeeping Cleaners15.613.9133.60814.88HS/GED+short DJTBusiness Management & AdministrationCare Care Care Aidem Assistants, exc. Legal/Medical/Executor3.9263.73914.58HS/GED+short DJTAch		2012 Est.	2022	Total 2012 2022	2013 Avg.			
Retail Salespenson68.4075.4068.6011.50FISGED-short OTMarketingContineed Food Pree, & Sensing Workers, Inc. Factor43.6454.8054	Occupation				, ,	Education/Experience/OJT*	Career Cluster	
Combined Food Prep. & Sarving Workers, Inc., fast Food 43.63 50.83 6.540 8.47 Kip/GED-whort OIT Transportation, Untribution & Logistics Colomer Service Representatives 37.20 43.33 5.835 12.08 Kip/GED-whort OIT Budienss Management & Administration Nome Health Adds 10.731 15.722 4.916 5.04 Kip/GED-whort OIT Health Science Team Assemblers 10.83 15.29 4.910 9.40 Kip/GED-whort OIT Health Science Team Assemblers 10.83 15.29 2.7277 4.315 18.71 Postecondary degrees-whort OIT Humars Services Numing Assistants 5.028 2.7277 4.315 18.74 Postecondary degrees-whort OIT Humars Services Secretaries & Admin. Assistants, exc. Legal/Medica/Executive 30.00 30.71 3.97 10.24 Kip/GED-whort OIT Humars Management & Administration General & Cleaners, exc. Madk & Housekeeping Cleaners 2.707 2.308 3.00 15.41 Mich Cleaners Mich Cleaners Mich Cleaners Mich Cleaners Mich Cleaners </td <td>Registered Nurses</td> <td></td> <td>-</td> <td></td> <td>28.69</td> <td>Associate's</td> <td>Health Science</td>	Registered Nurses		-		28.69	Associate's	Health Science	
Labors & Freight, Stock, & Material Movere, Hand75.034.3.346.3.836.2.834.2.604.5.404.1.816.4.601.5.40MainMainess Management & AdministrationCustomer Service Representatives8.2.724.5.144.8.609.404.56/E0-behort OTNeutricesNeutricesTeam Assemblers4.0.824.5.124.8.609.404.56/E0-behort OTNeutricesNeutricesPersonal Care Ades1.4.801.6.294.2.724.3.151.5.00NeutricesNeutricesNeutricesNerrig Assistants1.6.292.2.724.3.151.6.20Neutrices </td <td>Retail Salespersons</td> <td>68,462</td> <td>75,148</td> <td>6,686</td> <td>11.50</td> <td>< HS/GED+short OJT</td> <td>Marketing</td>	Retail Salespersons	68,462	75,148	6,686	11.50	< HS/GED+short OJT	Marketing	
Customer Service Representatives 38,74 44,165 5,41 14.31 H/S/EDP-short OIT Business Management & Administration Home Health Aldes 10,73 15,722 4,901 9,40 < HS/GDP-short OIT	Combined Food Prep. & Serving Workers, Inc. Fast Food	43,643	50,183	6,540	8.47	< HS/GED+short OJT	Hospitality & Tourism	
Hame Health Ades10,73115,72249,919,40Hold CEDHealth ScienceToam Assemblers40,8245,1424,8015,015,050-moderet 0,07ManufacturingPersonal Care Medias12,022,2274,31516,0Postecondary degree short 0,17Iman ServicesNusing Assistants15,022,2274,31510,0Postecondary degree short 0,17Iman ServicesSecretaries & Admin. Assistants, ex. Legal/Medica/Executive3,2033,5710,24HS/GD-Hoht 0,17Busies Management & AdministrationConstruction Laborers2,7043,5733,0013,77HS/GD-Hoht 0,17Achtecuter & ConstructionConstruction Laborers2,7042,7053,0013,77HS/GD-Hoht 0,17Achtecuter & ConstructionConstruction Laborers2,7032,7033,0013,81HS/GD-Hoht 0,17Busies Management & AdministrationDiflex Clerks, eneral7,7074,0183,02212,98HS/GD-Hoht 0,17Busies Management & AdministrationFishLine Sports of Office Administrative Support Workers2,0372,9922,29212,98HS/GD-Hoht 0,17Busies Management & AdministrationLinenetary Shool Teachers, energical Education19,022,9922,9922,928HS/GD-Hoht 0,17Busies Management & AdministrationLinenetary Shool Teachers, energical Education19,022,9322,93212,93HS/GD-Hoht 0,17HS/GD-Hoht 0,17HS/GD-Hoht 0,17Linenetary Shool Teachers, energical Educ	Laborers & Freight, Stock, & Material Movers, Hand	37,503	43,338	5,835	12.08	< HS/GED+short OJT	Transportation, Distribution & Logistics	
Team Assemblers 40,282 45,142 4,860 15,06 H5/GED+moderate O/T Manufacturing Personal Care Aides 11,489 15,298 4,809 9,47 K5/GED+moderate O/T Human Services Heavy & Tractor Trailer Truck Drivers 22,622 27,277 4,315 10.69 Postsecondary degree+short O/T Health Science Nursing Asistants 802.82 22,13 4,185 10.69 Postsecondary degree+short O/T Business Management & Administration Janitors & Cleaners, exc. Maids & Housekeeping Cleaners 29,796 3,771 3,775 12.84 K5/GED+short O/T Hostitally & Tourism Gontruction Laberors 24,701 28,080 3,379 47.63 Bachelor's+5 yrs. exp. Business Management & Administration Bookeeping, Accounting, & Auditing Clerks 23,997 25,89 12.08 M5/GED+efort O/T Business Management & Administration File: Line Spons.of Office & Administrative Support Workers 21,077 24,892 22.88 M5/GED+efort O/T Business Management & Administration File: Line Spons.of Office & Administrative Support Workers 21,072	Customer Service Representatives	38,724	44,165	5,441	14.31	HS/GED+short OJT	Business Management & Administration	
Personal Care Aides14,4816,284,2904,374,1% (Fk/ED+short OT)Human ServiceHavy A Tactor-Trailer Tack Drivers22,9627,2774,31518,70Postscondary degree-short OTHash Schulton A LogisticaNursing Assistants32,083,2034,160Postscondary degreeHealth ScienceSecretaries A Admin. Assistants, exc. Legal/Medical/Executive32,003,0713,9751,024 <hs gd+short="" ot<="" td="">Busines Management A AdministrationJantors S Cleaners, exc. Malds & Housekeeping Cleaners25,023,9713,9704,76Bachelor's-S'y, Se,PABusines Management A AdministrationBonkkeeping, Accounting, Auditing Clerks25,0226,6923,001,61Hy/GD+short OTBusines Management A AdministrationBritschine Syncer, Sort Mark Administrative Support Workers27,90728,992,264Hy/GD+short OTBusines Management A AdministrationBritschine Syncer, Sort Mick Administrative Support Workers11,6972,8992,9242,64Hy/GD+short OTBusines Management A AdministrationBritschine Syncer, Sort Mick Administrative Support Workers11,6972,8992,9242,64Hy/GD+short OTBusines Management A AdministrationBritschine Syncer, Sort Mick Administration Support11,6972,8992,9242,64Hy/GD+short OTBusines Management A AdministrationBritschine Synce Special Gloanton11,6972,8992,7902,89Bischio To'Bischio To'Bischio To'Britschine Synce Special Gloanton11,62</hs>	Home Health Aides	10,731	15,722	4,991	9.40	< HS/GED+short OJT	Health Science	
Heavy & Tractor-Trailer Truck Drivers22,96227,2774,31518,71Postsecondary degree-short OITTransportation, Distribution & LogisticsNursing Assistants19,02823,2134,18510.69Postsecondary degreeHealth ScienceSecretaries & Admin. Assistants, exc. Legal/Medica/Executive32,00136,0664,0854,085Hofe Bortor OITBusiness Management & AdministrationConstruction Laborers15,61319,513390013,77 <hs ged+short="" oit<="" td="">Hospitality & TourismConstruction Laborers15,61319,5133,00013,77<hs ged+short="" oit<="" td="">Hospitality & TourismGeneral & Operations Managers24,70120,0803,3794,763Bachelor's+5 yrs. exp.Business Management & AdministrationOffice Clerks, General71,07740,1893,08212,88HS/GED+moderate OITFinarceCarpenters16,99714,6522,95612,9712,9712,9712,9712,97Carpenters16,97714,6522,95612,971</hs></hs>	Team Assemblers	40,282	45,142	4,860	15.06	HS/GED+moderate OJT	Manufacturing	
Nursing Assistants 19,028 23,213 4,185 10.69 Postsecondary degree Health Science Secretaries & Admin. Assistants, exc. Legal/Medical/Executive 32,001 36,086 4,085 14,86 H5/GED+short OIT Business Maragement & Administration Janitors & Cleaners, exc. Maids & Housebeeping Cleaners 29,796 33,771 39,75 10.24 <h5 ged+short="" oit<="" td=""> Hospitality & Tourism Construction Laborers 15,613 19,513 3,900 13,77 <h5 ged+short="" oit<="" td=""> Architecture & Construction Bookkeeping, Accounting, & Auditing Clerks 23,592 26,692 3,100 16,18 H5/GED+moderate OIT Finance Office Clerks, General 37,107 40,189 3,082 12,58 H5/GED+short OIT Business Maragement & Administration First-Line Sprosrs. of Office & Administrative Support Workers 22,097 23,28 H5/GED+short OIT Hospitality & Tourism Carpenters 16,607 18,511 2,469 9,57 <h5 ged+short="" oit<="" td=""> Architecture & Construction Landcarigite & Kondinkeeping Workers 2,724 12,659 H5/GED+short OIT</h5></h5></h5>	Personal Care Aides	11,489	16,298	4,809	9.47	< HS/GED+short OJT	Human Services	
Secretaries & Admin. Assistants, exc. Legal/Medical/Executive 32,001 36,066 4,085 14.86 H5/GED+short OIT Business Management & Administration Janitors & Cleaners, exc. Maids & Housekeeping Cleaners 29,795 33,771 3.975 10.24 <h5 ged+short="" oit<="" td=""> Hospitality & Tourism Construction Laborers 15,613 19,513 3,900 13,77 <h5 ged+short="" oit<="" td=""> Architecture & Construction Bookeeping, Accounting, & Auditing Clerks 23,592 26,692 3,100 16.18 H5/GED+short OIT Business Management & Administration Brockeeping, Accounting, & Auditing Clerks 23,592 26,692 3,100 16.18 H5/GED+short OIT Business Management & Administration Brockeeping, Clerks, General 71,07 40,189 3,082 12.58 H5/GED+short OIT Business Management & Administration First-Line Sprass. of Office & Administrative Support Workers 22,907 25.899 2.925 17.97 H5/GED+short OIT Hospitality & Tourism Largeners 1,697 14,653 2.956 17.37 H5/GED+short OIT Hospitality & Tourism Landsca</h5></h5>	Heavy & Tractor-Trailer Truck Drivers	22,962	27,277	4,315	18.71	Postsecondary degree+short OJT	Transportation, Distribution & Logistics	
Jankors & Cleaners, exc. Maids & Housekeeping Cleaners 29,796 33,771 39,75 10.24 < HS/GED+short OJT Hospitality & Tourism Construction Laborers 15,613 19,513 3900 13,77 KS/GED+short OJT Architecture & Construction General & Operations Managers 24,701 28,080 3,379 47.63 Bachelor's>5 yrs. exp. Business Management & Administration Office Clerks, General 37,107 40,189 3,082 12.58 HS/GED-short OJT Business Management & Administration Corpenters 11,697 14,653 2,956 17.97 HS/GED-short OJT Business Management & Administration Architecture & Support Workers 22,907 25,899 2,992 2.2.64 HS/GED-short OJT Business Management & Administration Adis & Housekeeping Cleaners 19,692 2,952 2.734 8.9 eHs/GED+short OJT Hospitality & Tourism Landscaping & Groundskeeping Workers 2,1437 24,162 2,755 10.86 Hs/GED+short OJT Hospitality & Tourism Licensed Practical & Licensed Vocational Nurses 9,778 1	Nursing Assistants	19,028	23,213	4,185	10.69	Postsecondary degree	Health Science	
Construction Laborers 15,613 19,513 3,900 13,77 < HS/GED+short OJT Architecture & Construction General & Operations Managers 24,701 28,080 3,379 47.63 Bachelor's+5 yrs. exp. Business Management & Administration Bookkeeping, Accounting, & Audting Clerks 23,592 26,692 3,100 16.18 HS/GED+moderate OJT Finance Office Clerks, General 37,107 40,189 3,295 12,58 HS/GED+short OJT Business Management & Administration First Line Spruxs: of Office & Administrative Support Workers 22,907 23,89 2,992 22,64 HS/GED+sort, exp. Business Management & Administration Carpenters 11,697 14,653 2,956 17,97 HS/GED+sort OJT Hospitality & Tourism Landscaping & Groundskeeping Workers 20,281 23,105 2,734 8.99 <hs ged+sort="" ojt<="" td=""> Hospitality & Tourism Landscaping & Groundskeeping Workers 20,281 23,105 2,734 8.99 <hs ged+sort="" ojt<="" td=""> Hospitality & Tourism Landscaping & Groundskeeping Workers 62,65 8,565</hs></hs>	Secretaries & Admin. Assistants, exc. Legal/Medical/Executive	32,001	36,086	4,085	14.86	HS/GED+short OJT	Business Management & Administration	
General & Operations Managers24,70128,0803,37947.63Bechelor's+> yrs. exp.Business Management & AdministrationBookkeeping, Accounting, & Auditing Clerks23,59226,6923,0016.18HS/GED+moderate OJTFinanceOffice Clerks, General37,10740,1893,08212.58HS/GED+solort OJTBusiness Management & AdministrationFirst-Line Sprvsrs. of Office & Administrative Support Works29,0724,59222,9222,40HS/GED+solort OJTBusiness Management & AdministrationCarpenters16,69714,6532,95617.99HS/GED+solort OJTHospitality & TourismElementary School Teachers, exc. Special Education19,1622,19522,79023.23Bachelor's+ResidencyEducation & TrainingLandscaping & Groundskeeping Workers21,43724,1622,72510.80 <hs ged+solort="" ojt<="" td="">Hospitality & TourismLenesed Parcitical & Licensed Vocational Nurses9,77812,0822,30015.09Postecondary degreeHealth ScienceMedical Scretaries6,6558,5652,30015.09Postecondary degreeHealth ScienceMaintenance & Repair Workers, General15,39717,6162,22112.89HS/GED+solort OJTHospitality & TourismMaintenance & Repair Workers, General16,39718,39712,8184HS/GED+solort OJTHospitality & TourismMaintenance & Repair Workers, General16,39718,39712,8184HS/GED+solort OJTHospitality & TourismMaintenance & Repai</hs>	Janitors & Cleaners, exc. Maids & Housekeeping Cleaners	29,796	33,771	3,975	10.24	< HS/GED+short OJT	Hospitality & Tourism	
Bookkeeping, Accounting, & Auditing Clerks 23,592 26,692 3,100 16.18 HS/GED+moderate 0/T Finance Office Clerks, General 37,107 40,189 3,082 12.58 HS/GED+short 0/T Business Management & Administration First-Line Sprosrs, of Office & Administrative Support Workers 22,907 25,899 2,992 22.64 HS/GED+apprenticeship Architecture & Construction Carpenters 11,697 14,653 2,956 17.97 HS/GED+apprenticeship Architecture & Construction Bidis & Housekeeping Cleaners 19,162 21,952 2,790 23.23 Bachelor's+Residency Education & Training Maids & Housekeeping Workers 20,217 24,162 2,725 10.86 <hs 01t<="" ged+short="" td=""> Hospitality & Tourism Licensed Practical & Licensed Vocational Nurses 9,778 12,088 2,310 18.59 Postsecondary degree Health Science Medical Assistant 6,265 8,565 2,300 15.00 HS/GED+short 0JT Business Management & Administration Maide A Hordseib Sufformation Clerks 15,391 7,616</hs>	Construction Laborers	15,613	19,513	3,900	13.77	< HS/GED+short OJT	Architecture & Construction	
Office Clerks, General37,10740,1893,08212.58Hs/GED+short OJTBusiness Management & AdministrationFirst-Line Sprvsrs. of Office & Administrative Support Workers22,90725,8992.99222.64Hs/GED+stort OJTBusiness Management & AdministrationCarpenters11,69714,6532.95617.97Hs/GED+apprenticeshipArchitecture & ConstructionElementary School Teachers, exc. Special Education19,16221,9522,79023.23Bachelor's+ResidencyEducation & TrainingMaids & Housekeeping Cleaners20,28123,0152,7348.99 <hs ged+short="" ojt<="" td="">Hospitality & TourismLandszaping & Groundskeeping Workers20,43724,1622,72510.86<hs ged+short="" ojt<="" td="">Hospitality & TourismCooks, Restaurant16,07218,5412,4699.57<hs ged+short="" ojt<="" td="">Hospitality & TourismLicensed Practical & Licensed Vocational Nurses9,77812,0882,31018.59Postecondary degreeHealth ScienceMedical Secretaries6,2658,5652,30015.09Hs/GED+short OJTHealth ScienceMedical Assistants8,14110,3942,25314.20Postecondary degreeHealth ScienceMaintenance & Repair Workers, General2,6342,5892,18517.21Hs/GED+short OJTManafacturingWaiters & Waitresse36,59738,7362,1398.84<hs ged+short="" ojt<="" td="">ManafacturingCabler & Straction Workers12,40614,5182,1129.07<</hs></hs></hs></hs>	General & Operations Managers	24,701	28,080	3,379	47.63	Bachelor's+>5 yrs. exp.	Business Management & Administration	
First-Line Sprvsrs. of Office & Administrative Support Workers22,90725,8992.99222.64H5/GED+H5/GED+Business Management & AdministrationCarpenters11,69714,6532,95617.97H5/GED+apprenticeshipArchitecture & ConstructionElementary School Teachers, exc. Special Education19,16221,9522,79023.23Bachelor's+ResidencyEducation & TrainingMaids & Housekeeping Cleaners20,28123,0152,7348.99 <h5 ged+short="" ojt<="" td="">Hospitality & TourismLandscaping & Groundskeeping Workers21,43724,1622,72510.86<h5 ged+short="" ojt<="" td="">Architecture & ConstructionCooks, Restaurant16,07218,5412,4699.57<h5 ged+short="" ojt<="" td="">Hospitality & TourismLicensed Practical & Licensed Vocational Nurses9,77812,0882,31018.59Postsecondary degreeHealth ScienceMedical Secretaries6,2558,5552,30015.00H5/GED+moderate OJTHealth ScienceMedical Secretaries15,39517,6162,22112.38H5/GED+short OJTBusiness Management & AdministrationMaintenance & Repair Workers, General23,63425,8192,18517.12H5/GED+short OJTHospitality & TourismWalters & Waitresses36,59738,7362,1398.88<h5 ged+short="" ojt<="" td="">Hospitality & TourismChildcare Workers12,40614,5182,1129.07H5/GED+short OJTHospitality & TourismChildcare Workers60,18762,237<</h5></h5></h5></h5>	Bookkeeping, Accounting, & Auditing Clerks	23,592	26,692	3,100	16.18	HS/GED+moderate OJT	Finance	
Carpenters11,69714,6532.95617.97HS/GED+apprenticeshipArchitecture & ConstructionElementary School Teachers, exc. Special Education19,16221,9522.79023.23Bachelor's+ResidencyEducation & TrainingMaids & Housekeeping Cleaners20,28123,0152.7348.99 <hs ged+short="" ojt<="" td="">Hospitality & TourismLandscaping & Groundskeeping Workers21,43724,1622.72510.86<hs ged+short="" ojt<="" td="">Architecture & ConstructionCooks, Restaurant16,07218,5412,4699.57<hs ged+short="" ojt<="" td="">Hospitality & TourismLicensed Practical & Licensed Vocational Nurses9,77812,0882,31018.59Postsecondary degreeHealth ScienceMedical Secretaries6,2658,5652,30015.00HS/GED+moderate OJTHealth ScienceMedical Assistants8,14110,3942,25314.20Postsecondary degreeHealth ScienceMaintenance & Repair Workers, General23,63425,8192,18517.12HS/GED+short OJTManufacturingWaiters & Waiterse36,59738,7362,1398.88<hs ged+short="" ojt<="" td="">Hospitality & TourismCashiers60,18762,2372,0508.84<hs ged+short="" ojt<="" td="">Human ServicesCashiers60,18762,2372,0508.84<hs ged+short="" ojt<="" td="">MarketingManagement Analysts9,89411,8451,95133.99Bachelor's+<s exp.<="" td="" yrs.="">Architecture & ConstructionSprvsrs. of Constru</s></hs></hs></hs></hs></hs></hs>	Office Clerks, General	37,107	40,189	3,082	12.58	HS/GED+short OJT	Business Management & Administration	
Lementary School Teachers, exc. Special Education19,16221,9522,79023.23Bachelor's-ResidencyEducation & TrainingMaids & Housekeeping Cleaners20,28123,0152,7348.99< HS/GED+short OIT	First-Line Sprvsrs. of Office & Administrative Support Workers	22,907	25,899	2,992	22.64	HS/GED+< 5 yrs. exp.	Business Management & Administration	
Maids & Housekeeping Cleaners20.28123.0152.7348.99< HS/GED+short OJTHospitality & TourismLandscaping & Groundskeeping Workers21.43724,1622.72510.86< HS/GED+short OJT	Carpenters	11,697	14,653	2,956	17.97	HS/GED+apprenticeship	Architecture & Construction	
Landscaping & Groundskeeping Workers21,43724,1622,72510.86< HS/GED+short OJTArchitecture & ConstructionCooks, Restaurant16,07218,5412,4699.57< HS/GED+ < 5 yrs. exp. +moderate OJT	Elementary School Teachers, exc. Special Education	19,162	21,952	2,790	23.23	Bachelor's+Residency	Education & Training	
Cooks, Restaurant16,07218,5412,4699.57<	Maids & Housekeeping Cleaners	20,281	23,015	2,734	8.99	< HS/GED+short OJT	Hospitality & Tourism	
Licensed Practical & Licensed Vocational Nurses9,77812,0882,31018.59Postsecondary degreeHealth ScienceMedical Secretaries6,2658,5652,30015.00HS/GED+moderate OJTHealth ScienceMedical Assistants8,14110,3942,25314.20Postsecondary degreeHealth ScienceReceptionists & Information Clerks15,39517,6162,22112.38HS/GED+short OJTBusiness Management & AdministrationMaintenance & Repair Workers, General23,63425,8192,18517.12HS/GED+short OJTManufacturingWaiters & Waitersses36,59738,7362,1398.88 <hs ged+short="" ojt<="" td="">Hospitality & TourismChildcare Workers12,40614,5182,1129.07HS/GED+short OJTHuman ServicesCashiers60,18762,2372,0508.84<hs ged+short="" ojt<="" td="">MarketingManagement Analysts9,89411,8451,95133.99Bachelor's<<<td>Spr.sex.pt.Architecture & ConstructionSprvsrs. of Construction & Extraction Workers16,0941,90414.16HS/GED+s yrs. exp.Architecture & ConstructionFirst-Line Sprvsrs. of Food Preparation & Serving Workers14,70316,5891,88628.35Bachelor'sFinanceAccountants & Auditors14,70316,5891,88628.35Bachelor'sFinance</td><td>Landscaping & Groundskeeping Workers</td><td>21,437</td><td>24,162</td><td>2,725</td><td>10.86</td><td>< HS/GED+short OJT</td><td>Architecture & Construction</td></hs></hs>	Spr.sex.pt.Architecture & ConstructionSprvsrs. of Construction & Extraction Workers16,0941,90414.16HS/GED+s yrs. exp.Architecture & ConstructionFirst-Line Sprvsrs. of Food Preparation & Serving Workers14,70316,5891,88628.35Bachelor'sFinanceAccountants & Auditors14,70316,5891,88628.35Bachelor'sFinance	Landscaping & Groundskeeping Workers	21,437	24,162	2,725	10.86	< HS/GED+short OJT	Architecture & Construction
Medical Secretaries6,2658,5652,30015.00HS/GED+moderate OJTHealth ScienceMedical Assistants8,14110,3942,25314.20Postsecondary degreeHealth ScienceReceptionists & Information Clerks15,39517,6162,22112.38HS/GED+short OJTBusiness Management & AdministrationMaintenance & Repair Workers, General23,63425,8192,18517.12HS/GED+short OJTManufacturingWaiters & Waitresses36,59738,7362,1398.88 <hs ged+short="" ojt<="" td="">Hospitality & TourismChildcare Workers12,40614,5182,1129.07HS/GED+short OJTHuman ServicesCashiers60,18762,2372,0508.84<hs ged+short="" ojt<="" td="">MarketingManagement Analysts9,89411,8451,95133.99Bachelor's+<5 yrs. exp.</hs></hs>	Cooks, Restaurant	16,072	18,541	2,469	9.57	< HS/GED+ < 5 yrs. exp.+moderate OJT	Hospitality & Tourism	
Medical Assistants8,14110,3942,25314.20Postsecondary degreeHealth ScienceReceptionists & Information Clerks15,39517,6162,22112.38HS/GED+short OJTBusiness Management & AdministrationMaintenance & Repair Workers, General23,63425,8192,18517.12HS/GED+long OJTManufacturingWaiters & Waitresses36,59738,7362,1398.88< HS/GED+short OJT	Licensed Practical & Licensed Vocational Nurses	9,778	12,088	2,310	18.59	Postsecondary degree	Health Science	
Receptionists & Information Clerks15,39517,6162,22112.38HS/GED+short OJTBusiness Management & AdministrationMaintenance & Repair Workers, General23,63425,8192,18517.12HS/GED+long OJTManufacturingWaiters & Waitresses36,59738,7362,1398.88< HS/GED+short OJT	Medical Secretaries	6,265	8,565	2,300	15.00	HS/GED+moderate OJT	Health Science	
Maintenance & Repair Workers, General23,63425,8192,18517.12HS/GED+long OJTManufacturingWaiters & Waitresses36,59738,7362,1398.88< HS/GED+short OJT	Medical Assistants	8,141	10,394	2,253	14.20	Postsecondary degree	Health Science	
Waiters & Waitresses36,59738,7362,1398.88< HS/GED+short OJTHospitality & TourismChildcare Workers12,40614,5182,1129.07HS/GED+short OJTHuman ServicesCashiers60,18762,2372,0508.84< HS/GED+short OJT	Receptionists & Information Clerks	15,395	17,616	2,221	12.38	HS/GED+short OJT	Business Management & Administration	
Childcare Workers12,40614,5182,1129.07HS/GED+short OJTHuman ServicesCashiers60,18762,2372,0508.84< HS/GED+short OJT	Maintenance & Repair Workers, General	23,634	25,819	2,185	17.12	HS/GED+long OJT	Manufacturing	
Cashiers60,18762,2372,0508.84< HS/GED+short OJTMarketingManagement Analysts9,89411,8451,95133.99Bachelor's+< 5 yrs. exp.	Waiters & Waitresses	36,597	38,736	2,139	8.88	< HS/GED+short OJT	Hospitality & Tourism	
Management Analysts9,89411,8451,95133.99Bachelor's+< 5 yrs. exp.Business Management & AdministrationSprvsrs. of Construction & Extraction Workers7,6279,5541,92726.80HS/GED+>5 yrs. exp.Architecture & ConstructionFirst-Line Sprvsrs. of Food Preparation & Serving Workers14,29016,1941,90414.16HS/GED+5 yrs. exp.Hospitality & TourismAccountants & Auditors14,70316,5891,88628.35Bachelor'sFinance	Childcare Workers	12,406	14,518	2,112	9.07	HS/GED+short OJT	Human Services	
Sprvsrs. of Construction & Extraction Workers7,6279,5541,92726.80HS/GED+>5 yrs. exp.Architecture & ConstructionFirst-Line Sprvsrs. of Food Preparation & Serving Workers14,29016,1941,90414.16HS/GED+5 yrs. exp.Hospitality & TourismAccountants & Auditors14,70316,5891,88628.35Bachelor'sFinance	Cashiers	60,187	62,237	2,050	8.84	< HS/GED+short OJT	Marketing	
First-Line Sprvsrs. of Food Preparation & Serving Workers14,29016,1941,90414.16HS/GED+5 yrs. exp.Hospitality & TourismAccountants & Auditors14,70316,5891,88628.35Bachelor'sFinance	Management Analysts	9,894	11,845	1,951	33.99	Bachelor's+< 5 yrs. exp.	Business Management & Administration	
Accountants & Auditors 14,703 16,589 1,886 28.35 Bachelor's Finance	Sprvsrs. of Construction & Extraction Workers	7,627	9,554	1,927	26.80	HS/GED+>5 yrs. exp.	Architecture & Construction	
	First-Line Sprvsrs. of Food Preparation & Serving Workers	14,290	16,194	1,904	14.16	HS/GED+5 yrs. exp.	Hospitality & Tourism	
Security Guards 14,354 16,104 1,750 12.81 < HS/GED+short OJT Law, Public Safety, Corrections & Security	Accountants & Auditors	14,703	16,589	1,886	28.35	Bachelor's	Finance	
	Security Guards	14,354	16,104	1,750	12.81	< HS/GED+short OJT	Law, Public Safety, Corrections & Security	

				2013 Avg.		
Occupation	2012 Est. Employment	2022 Projected	Total 2012-2022 Employment Change	Hourly Wage in SC (\$)	Education/Experience/OJT*	Career Cluster
Sales Reps., Wholesale/Mfg., Exc. Technical/Scientific Products	18,226	19,939	1,713	27.75	HS/GED+moderate OJT	Marketing
Billing & Posting Clerks	7,259	8,753	1,494	15.06	HS/GED+short OJT	Transportation, Distribution & Logistics
Computer Systems Analysts	5,187	6,631	1,444	33.00	Bachelor's	Information Technology
Middle School Teachers, exc. Special & Career/Technical Ed.	9,862	11,297	1,435	23.56	Bachelor's+Residency	Education & Training
Light Truck or Delivery Services Drivers	12,901	14,304	1,403	15.00	HS/GED+short OJT	Transportation, Distribution & Logistics
Civil Engineers	6,157	7,530	1,373	36.56	Bachelor's	Architecture & Construction
Market Research Analysts & Marketing Specialists	3,846	5,180	1,334	28.24	Bachelor's	Marketing
Bill & Account Collectors	7,056	8,361	1,305	14.83	HS/GED+moderate OJT	Finance
Pharmacy Technicians	6,195	7,481	1,286	13.54	HS/GED+moderate OJT	Health Science
First-Line Sprvsrs. of Retail Sales Workers	26,696	27,979	1,283	18.96	HS/GED+< 5 yrs. exp.	Marketing
Industrial Machinery Mechanics	6,047	7,299	1,252	22.35	HS/GED+long OJT	Manufacturing
Teacher Assistants	13,754	14,994	1,240	10.64	Some college	Education & Training
Electricians	6,435	7,657	1,222	19.24	HS/GED+apprenticeship	Architecture & Construction
Computer User Support Specialists	5,607	6,806	1,199	20.86	Some college+moderate OJT	Information Technology
Inspectors, Testers, Sorters, Samplers, & Weighers	10,039	11,192	1,153	16.55	HS/GED+moderate OJT	Manufacturing

Note: This list is ranked by number of openings, not percentage change

< = less than > = greater than

*HS/GED = high school diploma or equivalent; OJT = On-the-job training (short = < 1 month, moderate = >1 month up to 12 months, long = >12 months) Sources--Projections and wages: SC DEW/LMI; Education/Training/OJT: Bureau of Labor Statistics; Clusters: Perkins Collaborative Resource Network

Occupations in the Top 50 by Career Clus	ter
Architecture & Construction	6
Business Management & Administration	7
Education & Training	3
Finance	3
Health Science	7
Hospitality & Tourism	6
Human Services	2
Information Technology	2
Law, Public Safety, Corrections & Security	1
Manufacturing	4
Marketing	5
Transportation, Distribution & Logistics	4

Occupations in the Top 50					
by Education Le	evel				
< HS/GED	13				
HS/GED	22				
Some college	2				
Postsecondary degree	4				
Associate's	1				
Bachelor's	8				



None in Agriculture, Food, and Natural Resources; Arts, Audio-Video Technology, and Communications; Government and Public Administration; and Science, Technology, Engineering, and Mathematics

	High School Participants	NCAA Participants	Overall % HS to NCAA	% HS to NCAA Division I	% HS to NCAA Division II	% HS to NCAA Division III
Men						
Baseball	482,629	33,431	6.9%	2.1%	2.1%	2.7%
Basketball	541,054	18,320	3.4%	1.0%	1.0%	1.4%
Cross Country	252,547	14,218	5.6%	1.9%	1.4%	2.4%
Football	1,093,234	71,291	6.5%	2.5%	1.7%	2.3%
Golf	152,647	8,654	5.7%	1.9%	1.6%	2.1%
Ice Hockey	35,393	3,976	11.2%	4.6%	0.5%	6.1%
Lacrosse	106,720	12,682	11.9%	2.9%	2.1%	6.9%
Soccer	417,419	23,602	5.7%	1.4%	1.4%	2.8%
Swimming	138,373	9,630	7.0%	2.8%	1.0%	3.2%
Tennis	160,545	8,081	5.0%	1.7%	1.1%	2.3%
Track	580,321	27,514	4.7%	1.9%	1.1%	1.7%
Volleyball	52,149	1,720	3.3%	0.9%	0.7%	1.7%
Water Polo	21,451	1,051	4.9%	2.7%	0.7%	1.5%
Wrestling	269,514	6,982	2.6%	0.9%	0.7%	1.0%
Women						
Basketball	433,344	16,3 19	3.8%	1.1%	1.1%	1.5%
Cross Country	218,121	15,922	7.3%	2.8%	1.7%	2.8%
Field Hockey	61,471	5,902	9.6%	2.9%	1.1%	5.6%
Golf	72,172	5,076	7.0%	3.0%	2.0%	2.0%
Ice Hockey	9,150	2,140	23.4%	8.7%	1.2%	13.5%
Lacrosse	81,969	10,330	12.6%	3.7%	2.4%	6.5%
Soccer	374,564	26,358	7.0%	2.4%	1.8%	2.8%
Softball	371,891	19,047	5.1%	1.6%	1.5%	2.0%
Swimming	165,779	12,333	7.4%	3.3%	1.1%	3.1%
Tennis	184,080	9,028	4.9%	1.6%	1.1%	2.2%
Track	478,885	27,752	5.8%	2.7%	1.3%	1.8%
Volleyball	429,634	16,647	3.9%	1.2%	1.1%	1.6%
Water Polo	18,899	1,201	6.4%	3.8%	1.1%	1.5%

Estimated Probability of Competing in College Athletics

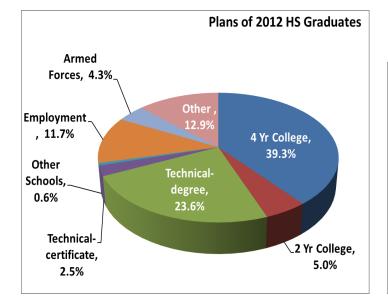
Sources: High school figures from the <u>2013-14 High School Athletics Participation Survey</u> conducted by the National Federation of State High School Associations. College numbers from the NCAA <u>2013-14 Sports</u> <u>Sponsorship and Participation Rates Report</u>.

Last Updated: February 25, 2015

Estimated Probability of Competing in Professional Athletics

	NCAA Participants	Approximate # Draft Eligible	# Draft Slots	# NCAA Drafted	% NCAA to Major Pro*	% NCAA to Total Pro^
Football	71,291	15,842	256	255	1.6%	3.7%
M Basketball	18,320	4,071	60	47	1.2%	11.6%
W Basketball	16,319	3,626	36	32	0.9%	4.7%
Baseball	33,431	7,429	1,216	638	8.6%	
M Ice Hockey	3,976	884	211	60	6.8%	
M Soccer	23,602	5,245	76	72	1.4%	

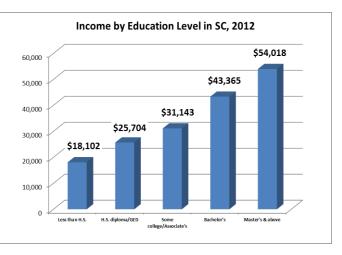
What does your child want to be when he/she grows up?



Top college majors in SC

Business, Management, Marketing, and Related Support Services Health Professions and Related Clinical Sciences Education Liberal Arts and Ssciences, General Studies and Humanities Biological and Biomedical Sciences Social Sciences Psychology Visual and Performing Arts Engineering Mechanic and Repair Technologies/Technicians

Highest UNEMPLOYMENT Rate Psychology Education Administration Biomedical Engineering History Studio/Performing Arts



The more you learn, the more you earn!

COLLEGE MAJORS

Highest EMPLOYMENT Rate

Geology and Geophysical Science Pharmacology School Counseling Medical Assisting Metallurgical Engineering Meteorology Agriculture Economics Agriculture Production/Mgmt.

A Financial Reality Check! <u>www.scois.net</u>

Have your child log into their account on the SCOIS website and go to the Assessments/Reality Check section. They can select options for the costs of living (shelter, transportation, food, etc.) so they can understand what it's really going to cost to be out on their own. They will get a list of jobs that they will need to live in that lifestyle... It will open up their eyes!!!

Example:

Live in apartment (no roommate), new car, eat out every night, Internet, cable with extra channels, concerts, downloads, movie/game rentals, the newest cell phone (web and video too!), and gym membership...**He/she would need to bring home \$24.33/hour!** (Example jobs would be Public Relations Specialist, Registered Nurse, Advertising Manager (2-4 years of college)

HOT JOBS!!! Top 20 jobs in SC

Occupation	2013 Avg. Hourly Wage in SC (\$)	Education/Experience/OJT*
Registered Nurses	28.69	Associate's
Retail Salespersons	11.50	< HS/GED+short OJT
Combined Food Prep. & Serving Workers, Inc. Fast Food	8.47	< HS/GED+short OJT
Laborers & Freight, Stock, & Material Movers, Hand	12.08	< HS/GED+short OJT
Customer Service Representatives	14.31	HS/GED+short OJT
Home Health Aides	9.40	< HS/GED+short OJT
Team Assemblers	15.06	HS/GED+moderate OJT
Personal Care Aides	9.47	< HS/GED+short OJT
Heavy & Tractor-Trailer Truck Drivers	18.71	Postsecondary degree+short OJT
Nursing Assistants	10.69	Postsecondary degree
Secretaries & Admin. Assistants, exc. Legal/Medical/Executive	14.86	HS/GED+short OJT
Janitors & Cleaners, exc. Maids & Housekeeping Cleaners	10.24	< HS/GED+short OJT
Construction Laborers	13.77	< HS/GED+short OJT
General & Operations Managers	47.63	Bachelor's+>5 yrs. exp.
Bookkeeping, Accounting, & Auditing Clerks	16.18	HS/GED+moderate OJT
Office Clerks, General	12.58	HS/GED+short OJT
First-Line Sprvsrs. of Office & Administrative Support Workers	22.64	HS/GED+< 5 yrs. exp.
Carpenters	17.97	HS/GED+apprenticeship
Elementary School Teachers, exc. Special Education	23.23	Bachelor's+Residency
Maids & Housekeeping Cleaners	8.99	< HS/GED+short OJT

Does your child plan to be a professional athlete?

According to the NCAA, this is how likely they are to play sports professionally:

	Men's B-ball	Women's B-ball	Football	Baseball
High school to NCAA	3.3%	3.7%	6.5%	6.8%
NCAA to Pro	1.2%	0.9%	1.6%	6.4%
High School to Pro	0.03%	0.03%	0.08%	0.50%

The average working life of a professional athlete is 7 years! Maybe they should have a Plan B career???

Provided by the SC Department of Employment & Workforce Business Intelligence Department www.scWorkforceInfo.com

